

Quality Changes the World



COMPACT. FLEXIBLE. VERSATILE.

CONSTRUCTION MACHINERY



MINI EXCAVATORS

SY35U

Engine
Yanmar 3TNV88F
Rated power
18.2 kW / 2200 rpm
Bucket capacity
0.12 m³
Operating weight
3 860 kg

## SANY

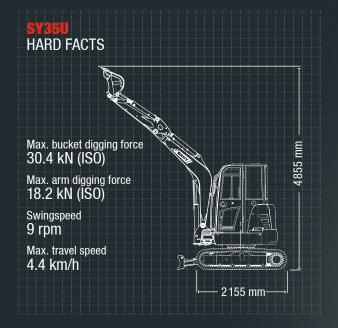
## For challenging tasks, you need a first-class partner

Quality comes from experience. And from new ideas. This is why we combine these two crucial factors at SANY. This is because we are one of the world's leading producers, having sold more than **320000** excavators in **10 years**. This means that you can always rely on sophisticated products that have been tried and tested in practice. An impressive **5–7%** of our annual turnover is dedicated to research and development.

320 000 EXCAVATORS SOLD IN 10 YEARS

5-7%
TURNOVER FOR RESEARCH AND DEVELOPMENT

Quality Changes the World







## GREAT PERFORMANCE CAN BE SO SMALL

The SANY SY35U short-tail-swing excavator is a little powerhouse. Its compact dimensions make it the perfect tool wherever power and manoeuvrability need to come together. Versatility is one of the great strengths of this "little" machine. As a true all-purpose machine, it can also be equipped with powerful attachments such as a hammer or a grapple. It thus provides maximum versatility in gala

construction as well as in smaller demolition and civil engineering works, which pays off every day. Especially in the city, where there is usually little space available on construction sites, the short tail concept makes it the ideal solution for many challenges that have to be overcome every day.



## **LESS IS MORE –** AT LEAST IN TERMS OF OPERATING COSTS

The SY35U pays for itself. A versatile workhorse, it is a future-proof investment in performance, reliability and productivity. With a complete package of comprehensive technology, developed for maximum profitability.



#### **QUALITY**

Robust and durable - the most important protective elements and reinforcements as well as all access panels parts are made of high-quality metal, ideal for tough use in the construction industry.




#### SAFETY

No compromise - the SY35U is fully equipped for precise, safe working even under extreme application conditions - No compromise when it comes to safety.

**ECONOMY** 





QUALITY

#### **Fully resilient metal covers**

Durability and robustness are standard features on all SANY mini excavators. For example, panels are made of metal. This makes them particularly robust – and if a accident happens during the tough everyday work on a construction site, it can usually be straightened out again quickly. Furthermore, all maintenance access points are lockable and thus offer additional protection for the interior.



#### EFFICIENCY, COST-EFFECTIVENESS AND USER EXPERIENCE



USER EXPERIENCE

#### **Maintenance and servicing made easy**

Carry out maintenance and inspections quickly and reliably — no problem with SANY's sophisticated service concept, where each part can be maintained from ground level. The generously sized bonnets ensure quick and easy access to all maintenance-related components. The central lubrication points enables a central supply to various bearings. In this machine, for example, the entire slewing ring can be conveniently lubricated through an opening in the upper structure.

USER EXPERIENCE

## FOCUS ON DRIVER COMFORT

The generously designed cab offers operating comfort geared to practical use. For many people, it is the most important component: The comfortable driver's seat. The armrests can be adapted to any body size because they can be easily adjusted in height and thus make fatigue-free working possible. Special rubber dampers reduce vibrations and working movements. Ergonomically arranged controls round off the overall package.

You have everything in view with the large, central display, which shows all important data and values clearly and well arranged. In addition to the basic information, the working mode, ground speed or attachment can also be set here. The next planned maintenance is also stored in the menu.







### Our highlights – the added benefits SANY offers you:

- + Air conditioning system
- + Large display
- **★** LED work lighting
- + Cab or canopy
- + Load-sensing hydraulic system
- ► Emission standard 5

## What is important must be protected

Safety for people and machines is ensured here not only by warning devices such as the standard rotating warning beacon and the travel alarm. The boom cylinder is also protected by a metal guarding, which prevents major damage to the cylinder.



#### **DIMENSIONS**

### Perfect stability – in every situation

The track width of 1420 mm, the low centre of gravity and the well thought-out weight distribution give the SY35U first-class stability — even when working at maximum horizontal reach and in extreme conditions. At the same time, the compact short tail causes only a slight shift in the centre of gravity, even when the upper structure is swivelled. The swing boom ensures an even wider range of applications and makes it possible to work comfortably and safely parallel to building boundaries of any kind.

ECONOMY

### Little things make all the difference – open to everything

For a full view, the SY35U is also available as a canopy version. It offers a perfect view outside of the work area – naturally in compliance with the current ROPS specifications.

#### TECHNICAL SPECIFICATIONS

#### **ENGINE**

Model	YANMAR 3TNV88F
Туре	Water-cooled four-stroke diesel engine with turbulence chamber fuel injection
Exhaust emissions	Stage V
Rated power	18.2 kW / 2200 rpm
Max. torque	91.4 Nm / 1 320 rpm
Displacement	1 642 ccm
Batteries	1 × 12 V / 80 Ah

#### **HYDRAULIC SYSTEM**

Mainpump	Variable displacement axial piston pump
Max. oilflow	88 I/min
Travelmotor	Variable displacement axial piston motor
Rotation device	Axial piston motor
Max. oilflow (AUX1)	70 l/min
Max. oilflow (AUX2)	70 l/min

#### SERVICE REFILL CAPACITIES

Fuel tank	50 I	
Engine coolant	6.5 l	
Engine oil	6.7 l	
Drive (per side)	0.7	
Hydraulicsystem	55 I	
Hydraulic oil tank	40	

#### **PERFORMANCE**

9 rpm
High 4.4 km/h, slow 2.4 km/h
42.5 kN
30°
0.12 m <sup>3</sup>
0.32 kg/cm <sup>2</sup>
30.4 kN
18.2 kN

#### **OPERATING WEIGHT**

SY35U\* 3 860 kg

#### UNDER AND UPPER STRUCTURE

Boom length	2540 mm
Arm length	1 400 mm
Bottomrollers	4
Rotation device	Axial piston motor with planetary gear running in oil bath and single-row slewing ring. Spring-loaded slewing gear parking brake, hydraulically released.
Undercarriage	Reinforced lower structure with larger dimensions. Welded drive frame in box design made of special material. Side

frame welded to the drive frame.

#### **RELIEF VALVE SETTINGS**

Implement circuit	245 bar
Swing circuit	206 bar
Travle circuit	245 bar
Pilot pressure	35 bar

#### LIFTING CAPACITIES OF LOWER DOZER BLADE

14		Radius				Digging	reach		
120	-	2.0 m /	2.0 m / 6.6 ft   3.0 m / 9.8 ft		4.0 m / 13.1 ft		Maximal		
Load point height		<b></b>		<b></b>					
4.0 m k	kg							803	660
13.1 ft	b							1767	1452
3.0 m k	кg					818	503	688	458
9.8 ft	b					1800	1 107	1 514	1008
2.0 m k	kg			1000	762	855	491	667	386
6.6 ft	b			2200	1676	1881	1080	1 467	849
1.0 m k	кg			1 447	703	1036	468	695	364
3.3 ft	b			3183	1 547	2279	1030	1529	801
Ground k	кg			1650	669	1 137	452	787	371
line	b			3630	1 472	2501	994	1731	816
-1.0 m k	кg	2372	1 245	1631	665	1082	451	999	431
-3.3 ft	b	5218	2739	3588	1463	2380	992	2198	948
-2.0 m k	kg	2057	1287	1 217	691			1 023	620
-6.6 ft	b	4 5 2 5	2831	2677	1520			2251	1364

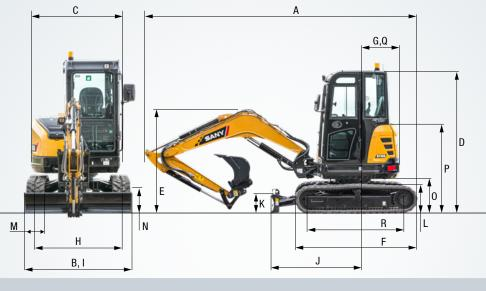
#### LIFTING CAPACITIES OF UPPER DOZER BLADE

k		Radius				Digging	reach		
4-7	-	2.0 m /	6.6 ft	3.0 m / 9	9.8 ft	4.0 m / 13.1 ft		Maximal	
Load point height	t			<b>→</b>		<b>-</b>		<b>&gt;—∄</b>	
4.0 m	kg							704	660
13.1 ft	lb							1549	1452
3.0 m	kg					534	503	486	458
9.8 ft	lb					1 175	1 107	1069	1008
2.0 m	kg			817	762	522	491	411	386
6.6 ft	lb			1797	1676	1 148	1080	904	849
1.0 m	kg			755	703	499	468	387	364
3.3 ft	lb			1661	1547	1098	1030	851	801
Ground	kg			720	669	482	452	398	371
line	lb			1584	1 472	1060	994	876	816
-1.0 m	kg	1377	1 245	717	665	482	451	459	431
-3.3 ft	lb	3029	2739	1577	1463	1060	992	1 010	948
-2.0 m	kg	1 423	1287	743	691			665	620
-6.6 ft	lb	3 131	2831	1635	1520			1 463	1364

 $<sup>^{\</sup>star}\,$  Includes 75 kg (165 lb) operator and full fuel tank and excludes bucket.


#### DIMENSIONS (TRANSPORT)

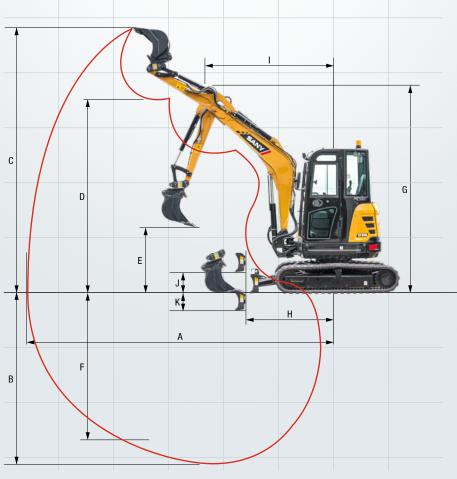
Α	Transport length	4915 mm
В	Transport width	1720 mm
С	Upperstructure carriage	1 548 mm
D	Height over cabin/ROPS	2515 mm
E	Height of Boom – transport	1 800 mm
F	Overall length of crawler	2155 mm
G	Tail length	860 mm
Н	Track gauge	1 420 mm
I	Undercarriage width (blade)	1720 mm
J	Horizontal distance to blade	1 500 mm
K	Blade height	350 mm
L	Track height	520 mm
M	Track pads width	300 mm
N	Min. ground clearance	295 mm
0	Counterweigth clearance	560 mm
Р	Engine cover height	1 550 mm
Q	Tail swing radius	860 mm
R	Center distance of tumblers	1 670 mm



#### **WORKING AREA**

Α	Max. digging reach	5 465 mm
В	Max. digging depth	3 105 mm
С	Max. digging height	4855 mm
D	Max. dumping height	3 460 mm
Ε	Min. dumping height	1 210 mm
F	Max. vertical digging depth	2700 mm
G	Overall height over arm by min. swing radius	3690 mm
Н	Arm head distance with work	
	equipment retracted as far as possible	1 955 mm
I	Swing radius by max. boomswing (L)	2245 mm
	Swing radius by max. boomswing (R)	2140 mm
	Min. swing radius	2 475 mm
J	Max. clearance when blade up	375 mm
K	Max. depth of blade down	370 mm
L	Offset boom (L)	645 mm
	Offset boom (R)	725 mm
	Max. boom-swing angle (L)	57°
	Max. boom-swing angle (R)	63°





## The SY35U – already well equipped with high-quality features as standard

Productive and concentrated work is only possible with the right equipment. The SY35U leaves practically nothing to be desired here.



#### OPERATORS COMFORT / CAB

Heater	•
Manual air condition system	•
Radio and speaker	•
Armrests (adjustable)	•
12v outlets	•
Wiper	•
Sprayer f. wiper	•
AUX 1 on Joystick	•
AUX 2 on Joystick	•
8 stored hydraulic settings for attachments	•

#### **SAFETY**

Battery master switch	•
Beaconlamp	•
Lockable hoods	•

#### **WORKING EQUIPMENT**

Boom and arm load holding valves with overload indicator	•
Double acting circuit for hydraulic quick coupler with piping	•
Hammer & Shear line proportional on	
Joystick with piping	•
Rotation line proportional on Joystick with piping	•
Flow adjustment for attachments	•
Dozer blade	•
Cylinder guardes – boom	•

Special option .

#### **WORKING LIGHTS**

Lights front (LED)	•
Lights - boom (LED)	•

#### **UNDERCARRIAGE**

Rubber tracks	•
Steel tracks	•
Cylinder guardes – dozer blade	•
Holes/loops for fixing	•

#### **ENGINE**

Auto idle	•
Diesel filter	•
Dehydr. For fuelsystem	•
Cage or storage for grease gun	•

#### HYDRAULIC SYSTEM

Swing brake	•
2 speed travel	•
Hydr. Pre-pressure operating joysticks	•
Mainfilter	•

The standard and special options differ depending on the country in which the mini excavator is delivered. If you have any questions, please contact your dealer directly.

## Parts supply – quick and reliable

Standard equipment •

With the purchase of a SANY mini excavator you have made an investment in the future. Fast availability of spare parts is your guarantee of minimal downtimes and failure times.



## A SERVICE YOU CAN RELY ON

Just as we do with our excavators, we also demand high quality and reliability of our service products. This underlines our equipment's performance in terms of their durability and their excellent price-performance ratio. After all, maintenance is crucial for efficiency, cost-effectiveness and safety. Your SANY dealer is happy to help you with a comprehensive range of services to ensure that your machine continues operating efficiently in the long term.

## SANY – flexible, fast and always there for you

Rapid assistance, tailored advice and a reliable supply of original parts – that is what we mean by a premium service.



#### The added benefits SANY offers you:

- **+** Experienced dealer network throughout England, Wales, Northern Ireland and Ireland
- + Direct sales and support route in Scotland
- Dedicated SANY team based in the UK to support you and your product
- UK office and parts warehouse to ensure SANY excavators are fully supported

\* To locate your nearest dealer, visit https://www.sanyuk.com.

#### **Detailed information in black and white**

Handbooks and documents are available for all SANY mini excavators, and these can help you with operation, maintenance, servicing and repairs. These include operating and maintenance instructions and technical specifications.



#### HIGHLIGHTS **SY35U**



# THE LITTLE ONE WHO OVERCOMES BIG THINGS

Precise results and reliable high performance, getting down to work even in confined spaces – the SY35U offers everything you expect from a mini excavator. It is robust, easy to use and, thanks to its excellent performance data, suitable for all types of excavation work.

#### **ROBUST AND DURABLE**

The most important protective elements and reinforcements as well as all cladding parts are made of **robust metal. Robot-manufactured weld seams** guarantee a long service life under all conditions.

#### **EXTREMELY COMFORTABLE**

Impressively simple control thanks to the large display and the various working modes – combined with the comfort of an air conditioning system.

#### **NO COMPROMISE**

In order to provide the best possible protection for both people and machines, devices such as cylinder guard plates are already integrated. It goes without saying that the platform is ROPS or FOPS certified.

#### **COMPACT POWER**

In its performance class, the SY35U is an outstanding powerhouse with the small dimensions of a short-tail swing excavator. The swivel bracket further increases flexibility.

#### **ECONOMIC**

The low fuel consumption in compliance with emission standard 5, the intelligent load-sensing hydraulic system and the option of purchasing the SY35U as a canopy are all impressive as a complete package with an excellent price-performance ratio.

#### **QUALITY AS STANDARD**

High-quality components from brand manufacturers guarantee top performance and a high level of operational safety – also for the extensive standard equipment, which includes several LED work lights.

#### **TECHNICAL HIGHLIGHTS**

Engine	YANMAR 3TNV88F
Rated power	18.2 kW / 2200 rpm
Max. torque	91.4 Nm / 1 320 rpm
Max. travel speed	4.4 km/h
Swingspeed	9 rpm
Mainpump	Variable displ. axial piston pump
Max. oilflow	88 I/min

Not all products are available in all markets. As part of our continuous improvement process, we reserve the right to modify specifications and designs without giving prior notice. The figures may contain additional options.



SANY HEAVY MACHINERY (UK) LTD

info@sanyuk.com www.sanyuk.com